



Skills Maintenance Overview

- Online requirement via SLSA eLearning portal.
- Practical Dry.
 - Primary assessment DRSABCD live patient
 - o Hip and Shoulder Roll
 - CPR with defib, 1 and 2 person on child & adult manikin with breathing included.
 - Signals
- Practical Wet.
 - o Bronze 200mRun/200mSwim/200mRun
 - o SRC 100mRun/100mSwim/100mRun
 - o Tube Rescue
 - Radio Use and maintenance (may be done in dry session depending on time and numbers)







Pre Skills Maintenance Requirements

- Step 1 Financial Manly LSC Member for the 2023/2024 season, please renew your membership. You can action this via your SLS Members portal or directly with Admin (admin@manlylsc.com).
- Step 2 Complete Online Skills Maintenance in your eLearning, via your members portal.
 THIS MUST BE COMPLETED PRIOR TO ENROLLING FOR A PROFICIENCY DATE SESSION
- Step 3 Register/Enrol for your preferred proficiency date and session within the Training Events section in your eLearning, via members portal.
- Step 4 View and read through PSAR35 in your own time, very useful to brush up on skills throughout the season.
- Step 5 MUST SHOW UP 15 MINUTES PRIOR TO THE START OF YOUR PREFERRED SESSION
- Step 6 Ensure to show up if registered, if plans change, please remove yourself from registration.





How Skills Maintenance 2023/2024 will run

Manly LSC Skills Maintenance Dates:

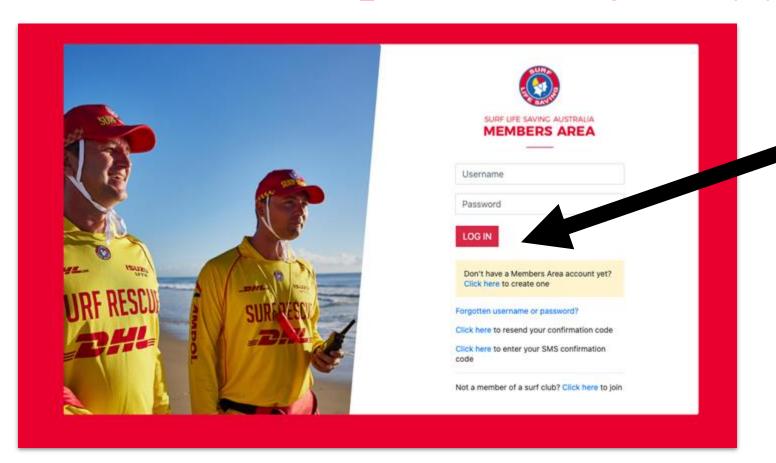
Sunday September 17th
Saturday October 14th
Sunday October 29th
Sunday November 12th
Saturday November 18th
Saturday December 9th

- Each of these dates will consist of 2 sessions. You are only required to attend one session.
- Session 1 will run from 8am till 920am.
- Session 2 will run from 930am till 1050am.
- Each session can accommodate a maximum of 50 candidates. Then split into 2 groups of 25. One group to complete wet, the other dry, then swap.
- They will run for maximum of 80 minutes.
- MUST SHOW UP 15 MINUTES PRIOR TO START OF YOUR PREFERRED SESSION TIME.
- We have allowed for 600 proficiencies to take place, as a club please ensure to fit within these slots. Prioritize where required, I know it can be annoying, but it is less than 1.5 hours of your time and there will not be alternative dates.
- We will not action any extra dates after the 9th December all trainers will be taking a well-deserved break.



Log into your SLSA members portal account

https://members.sls.com.au/SLSA_Online/modules/login/index.php



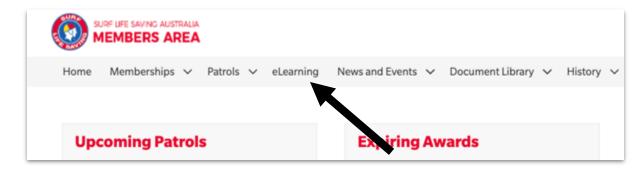
NOTE: Your email will be whatever you registered with. If issues you can confirm your email and mobile registered with admin@manlylsc.com otherwise you will need to contact the SLS Helpdesk and lodge a ticket.

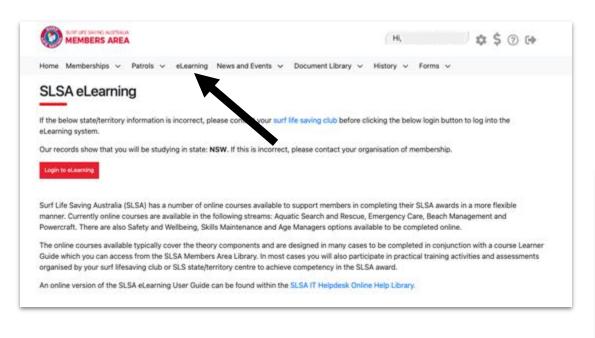


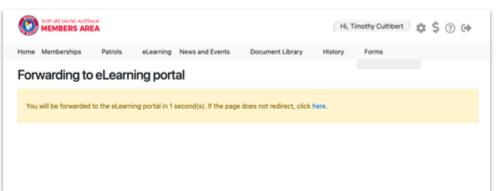


Find your Skills Maintenance course in eLearning

Login to eLearning












Find your Skills Maintenance course in eLearning

- Click Training Library
- Select Skills Maintenance 2023/2024

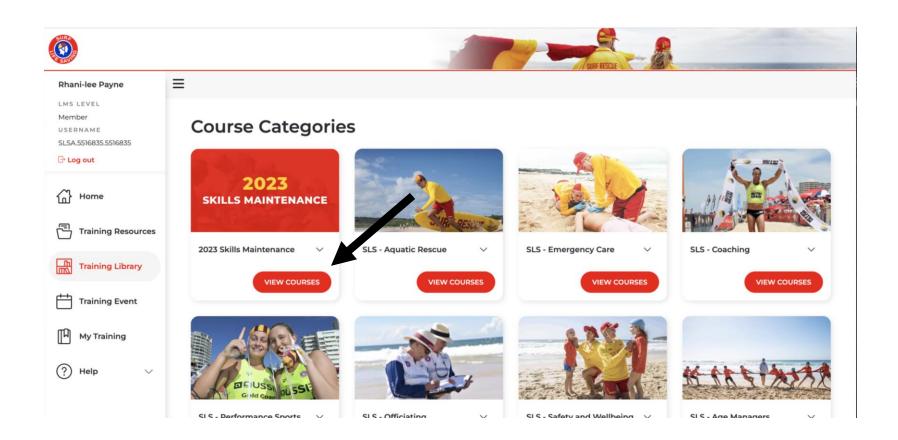






Complete Online Skills Maintenance in eLearning

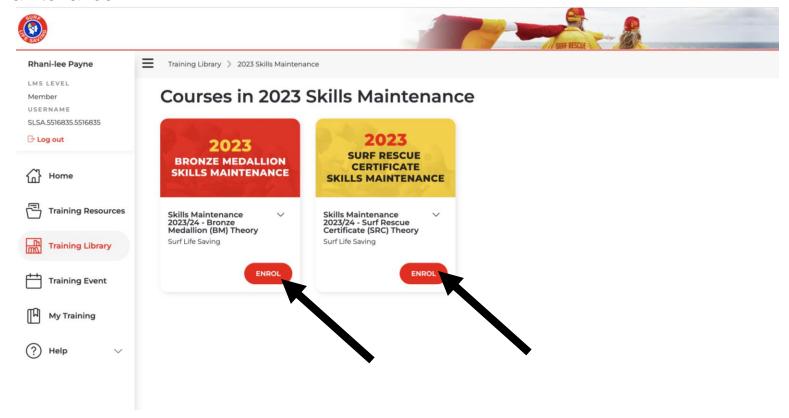
Click view courses and follow the instructions






Complete Online Skills Maintenance in eLearning

- ENROL in the award that applies to you and follow the instructions. You must watch the video in full and ensure to complete all sections.
- If you are over 15 and have completed your Bronze Medallion, choose the Bronze Medallion box.
- If you are under 15 and completed your SRC choose to enrol in the SRC Skills Maintenance.





• On your eLearning home page, choose the Training Event tab. Click on this to view your Club's Training Events.



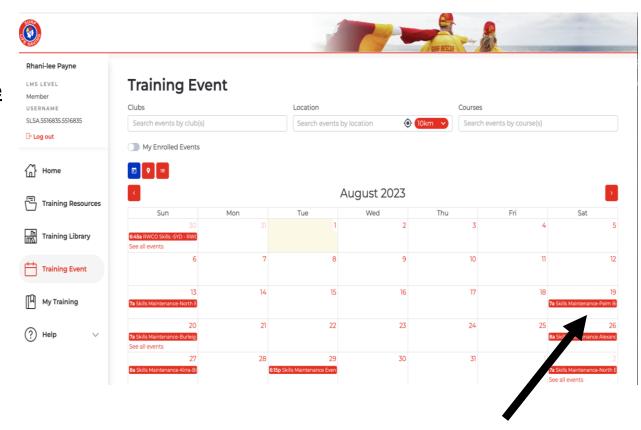




- On your eLearning home page, choose the Training Event tab. Click on this to view your Club's Training Events.
- Scroll through the calendar to view the Skills Maintenance dates.
- Choose your preferred date and click on to it.

Manly LSC Skills Maintenance Dates:

Sunday September 17th
Saturday October 14th
Sunday October 29th
Sunday November 12th
Saturday November 18th
Saturday December 9th



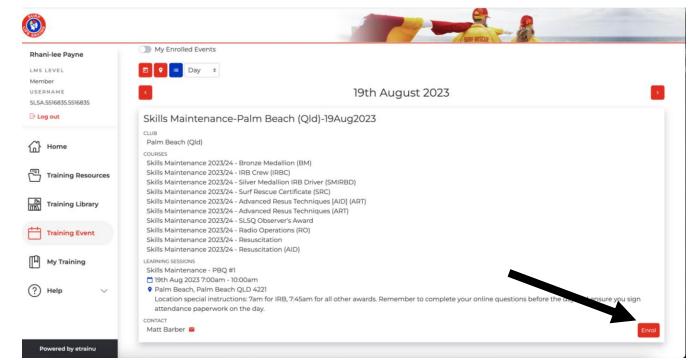




- Once clicked into your preferred date it will open into details of the proficiency.
- Select your preferred session time (only one). Session One starts 8am, Session Two starts 930am.
- Please read through and then click on bottom righthand button ENROL. Follow any, and all Instructions.

Manly LSC Skills Maintenance Dates:

Sunday September 17th
Saturday October 14th
Sunday October 29th
Sunday November 12th
Saturday November 18th
Saturday December 9th







 If your plans change, please log back in and remove yourself from the proficiency date and reenrol in a new date.

Once completed online skills maintenance and registered for your proficiency date all you need

to do then is Show up!

Manly LSC Skills Maintenance <u>Dates:</u>

Sunday September 17th
Saturday October 14th
Sunday October 29th
Sunday November 12th
Saturday November 18th
Saturday December 9th







Check List:

- MUST be financial Member.
- MUST complete online skills maintenance prior to your chosen face to face proficiency.
- MUST bring high vis for the Wet session.
- MUST come dressed and ready for WET session so we can get things done as quickly as possible.
- If you get cold easily, wear a
 wetsuit and carry a towel with
 you, as you will not get to change
 mid-session which will last total of
 80 minutes.
- ARRIVE 15 MINUTES PRIOR TO YOUR SESSION START TIME.








View your PSAR35 online manual available for all members

• On the home page of your eLearning, go to the Training Resources tab

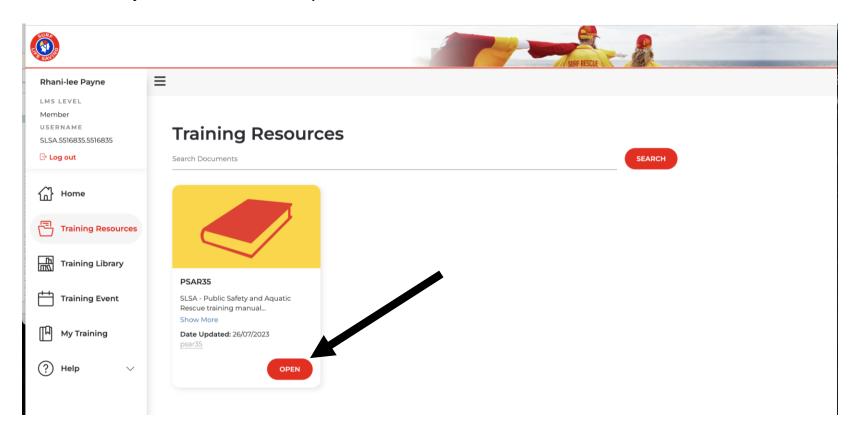






View your PSAR35 online manual available for all members

- Click into your Training Resources and you can view the PSAR35 Manual. This is an online document constantly updated. If downloaded and printed it will be instantly out of date, but you can read it anytime online in your portal.
- It will always have the most updated relevant information.







See you on the beach!



